# UNITED STATES SECURITIES AND EXCHANGE COMMISSION Washington, D.C. 20549

FORM 8-K

CURRENT REPORT Pursuant to Section 13 or 15(d) of the Securities Exchange Act of 1934

Date of Report (Date of earliest event reported): August 14, 2019

## **VECTOR GROUP LTD.**

(Exact Name of Registrant as Specified in Its Charter)

#### DELAWARE

(State or Other Jurisdiction of Incorporation)

1-5759		65-09	49535
(Commission File Number)		(I.R.S. Employer	(dentification No.)
4400 Biscayne Boulevard, Miami, Florida		33	137
(Address of Principal Executive Offices)		(Zip	Code)
	(305) 579-8000		
(Registrant's	Telephone Number, Includi	ng Area Code)	
Securities Ro	egistered Pursuant to 12	(b) of the Act:	
Title of each class:		Trading	Name of each exchange
		Symbol(s)	on which registered:
Common stock, par value \$0.10 per share		VGR	New York Stock Exchange

Check the appropriate box below if the Form 8-K filing is intended to simultaneously satisfy the filing obligation of the registrant under any of the following provisions (see General Instruction A.2. below):

- o Written communications pursuant to Rule 425 under the Securities Act (17 CFR 230.425)
- o Soliciting material pursuant to Rule 14a-12 under the Exchange Act (17 CFR 240.14a-12)
- Pre-commencement communications pursuant to Rule 14d-2(b) under the Exchange Act (17 CFR 240.14d-2(b))
- o Pre-commencement communications pursuant to Rule 13e-4(c) under the Exchange Act (17 CFR 240.13e-4(c))

Indicate by check mark whether the registrant is an emerging growth company as defined in Rule 405 of the Securities Act of 1933 (§230.405 of this chapter) or Rule 12b-2 of the Securities Exchange Act of 1934 (§240.12b-2 of this chapter).

Emerging growth company o

If an emerging growth company, indicate by check mark if the registrant has elected not to use the extended transition period for complying with any new or revised financial accounting standards provided pursuant to Section 13(a) of the Exchange Act. o

#### Item 7.01. Regulation FD Disclosure.

Vector Group Ltd. (the "Company") has prepared materials for presentations to investors. The materials are furnished (not filed) as Exhibits 99.1, 99.2 and 99.3 to this Current Report on Form 8-K pursuant to Regulation FD.

#### Non-GAAP Financial Measures

Exhibits 99.1, 99.2 and 99.3 contain the Non-GAAP Financial Measures discussed below.

Please refer to Current Reports on Form 8-K dated August 7, 2019, May 3, 2019, February 28, 2019, September 28, 2018, and June 14, 2018 for reconciliations of financial measures prepared in accordance with GAAP to Non-GAAP Financial Measures. Non-GAAP Financial Measures include adjustments for the one-time non-cash benefit from the Tax Cuts and Jobs Act of 2017 arising out of the remeasurement of certain tax assets and liabilities, purchase accounting associated with the Company's 2013 acquisition of an additional 20.59% interest in Douglas Elliman Realty, LLC, the impact of non-controlling interest associated with the 29.41% of Douglas Elliman Realty, LLC that was purchased by the Company on December 31, 2018, litigation settlements and judgments, settlements of long-standing disputes related to the Master Settlement Agreement in the Tobacco segment, net interest expense capitalized to real estate ventures, stock-based compensation expense (for purposes of Adjusted EBITDA only) and non-cash interest expense associated with the Company's convertible debt.

Adjusted EBITDA, Adjusted Net Income, Adjusted Operating Income, Tobacco Adjusted EBITDA, New Valley LLC Adjusted EBITDA and Douglas Elliman Realty, LLC Adjusted EBITDA (hereafter, referred to as "the Non-GAAP Financial Measures") are financial measures not prepared in accordance with generally accepted accounting principles ("GAAP"). The Company believes that the Non-GAAP Financial Measures are important measures that supplement discussions and analysis of its results on operations and enhances an understanding of its operating performance. The Company believes the Non-GAAP Financial Measures provide investors and analysts with a useful measure of operating results unaffected by differences in capital structures and ages of related assets among otherwise comparable companies. In the case of Adjusted Revenues, management believes revenue growth in its real estate segment is an important measure of growth because increased revenues generally result in increased gross margin as a result of absorption of fixed operating costs, which management believes will lead to increased future profitability as well as increased capacity to expand into new and existing markets. A key strategy of the Company is its ability to move into new markets and therefore gross revenues provide information with respect to the Company's ability to achieve its strategic objectives. Management also believes increased revenues generally indicate increased market share in existing markets as well as expansion into new markets. Consequently, management believes Adjusted Revenue is a meaningful indicator of operating performance.

Management uses the Non-GAAP Financial Measures as measures to review and assess operating performance of the Company's business, and management and investors should review both the overall performance (GAAP net income) and the operating performance (the Non-GAAP Financial Measures) of the Company's business. While management considers the Non-GAAP Financial Measures to be important, they should be considered in addition to, but not as substitutes for or superior to, other measures of financial performance prepared in accordance with GAAP, such as operating income, net income and cash flows from operations. In addition, the Non-GAAP Financial Measures are susceptible to varying calculations and the Company's measurement of the Non-GAAP Financial Measures may not be comparable to those of other companies.

EBITDA is defined as net income before interest, taxes, depreciation and amortization. Adjusted EBITDA is EBITDA, as defined above, and as adjusted for changes in fair value of derivatives embedded with convertible debt, equity in earnings (losses) from investments, net gains (losses) recognized on investment securities, equity in earnings (losses) from real estate joint ventures, loss on extinguishment of debt, acceleration of interest expense related to debt conversion, stock-based compensation expense (for purposes of Adjusted EBITDA only), litigation settlement and judgment expense, settlements of long-standing disputes related to the MSA, restructuring and pension settlement expense, and other charges.

New Valley LLC ("New Valley"), the real estate subsidiary of the Company, owns real estate and Douglas Elliman, the largest residential brokerage firm in the New York metropolitan area, as well as a minority stake in numerous real estate investments. New Valley LLC Adjusted EBITDA is defined as the portion of Adjusted EBITDA that relates to New Valley. New Valley's Adjusted EBITDA does not include an allocation of expenses from the Corporate and Other segment of Vector Group Ltd.

#### Forward-Looking Statements

This Current Report on Form 8-K contains forward-looking statements, which involve risk and uncertainties. The words "could", "believe," "expect," "estimate," "may," "will," "could," "plan," or "continue" and similar expressions are intended to identify forward-looking statements. The Company's actual results could differ significantly from the results discussed in such forward-looking statements. Factors that could cause or contribute to such differences in results and outcomes include, without limitation, those discussed under the heading "Risk Factors" in the Company's Annual Report on Form 10-K for the year ended December 31, 2018 and in the Company's Form 10-Q for the quarterly period ended June 30, 2019. Readers are urged not to place undue reliance on these forward-looking statements, which speak only as of the date of this Current Report on Form 8-K. The Company undertakes no obligation to (and expressly disclaims any obligation to) revise or update any forward-looking statement, whether as a result of new information, subsequent events, or otherwise (except as may be required by law), in order to reflect any event or circumstance which may arise after the date of this Current Report on Form 8-K.

#### Item 9.01. Financial Statements and Exhibit

(d) Exhibit.

Exhibit No.	Exhibit
99.1	Investor presentation of Vector Group Ltd. dated August 2019 (furnished pursuant to Regulation FD).
<u>99.2</u>	Fact Sheet of Vector Group Ltd. dated August 2019 (furnished pursuant to Regulation FD).
<u>99.3</u>	Fact Sheet of New Valley LLC dated August 2019 (furnished pursuant to Regulation FD).

#### SIGNATURE

Pursuant to the requirements of the Securities Exchange Act of 1934, as amended, the registrant has duly caused this report to be signed on its behalf by the undersigned hereunto duly authorized.

#### VECTOR GROUP LTD.

By: /s/ J. Bryant Kirkland III

J. Bryant Kirkland III

Senior Vice President, Treasurer and Chief Financial Officer

Date: August 14, 2019





# **INVESTOR PRESENTATION**

August 2019



# **DISCLAIMER**

This document and any related oral presentation does not constitute an offer or invitation to subscribe for, purchase or otherwise acquire any equity securities or debt securities instruments of Vector Group Ltd. ("Vector," "Vector Group Ltd." or "the Company") and nothing contained herein or its presentation shall form the basis of any contract or commitment whatsoever.

The distribution of this document and any related oral presentation in certain jurisdictions may be restricted by law and persons into whose possession this document or any related oral presentation comes should inform themselves about, and observe, any such restriction. Any failure to comply with these restrictions may constitute a violation of the laws of any such other jurisdiction.

The information contained herein does not constitute investment, legal, accounting, regulatory, taxation or other advice and the information does not take into account your investment objectives or legal, accounting, regulatory, taxation or financial situation or particular needs. You are solely responsible for forming your own opinions and conclusions on such matters and the market and for making your own independent assessment of the information. You are solely responsible for seeking independent professional advice in relation to the information and any action taken on the basis of the information.

The following presentation may contain "forward-looking statements," including any statements that may be contained in the presentation that reflect Vector's expectations or beliefs with respect to future events and financial performance, such as the expectation that the tobacco transition payment program could yield substantial incremental free cash flow. These forward-looking statements are subject to certain risks and uncertainties that could cause actual results to differ materially from those contained in any forward-looking statement made by or on behalf of the Company, including the risk that changes in Vector's capital expenditures impact its expected free cash flow and the other risk factors described in Vector's annual report on Form 10-K for the year ended December 31, 2018, as filed with the SEC, and on Form 10-Q for the quarterly period June 30, 2019, as filed with the SEC. Please also refer to Vector's Current Reports on Forms 8-K, filed on October 2, 2015, November 15, 2016, November 24, 2017, June 14, 2018, September 28, 2018, February 28, 2019, May 3, 2019 and August 7, 2019 (Commission File Number 1-5759) as filed with the SEC for information, including cautionary and explanatory language, relating to Non-GAAP Financial Measures in this Presentation labeled "Adjusted".

Results actually achieved may differ materially from expected results included in these forward-looking statements as a result of these or other factors. Due to such uncertainties and risks, potential investors are cautioned not to place undue reliance on such forward-looking statements, which speak only as of the date on which such statements are made. The Company disclaims any obligation to, and does not undertake to, update or revise and forward-looking statements in this presentation.



# **INVESTMENT HIGHLIGHTS & PORTFOLIO**

#### Overview

- Diversified Holding Company with two unrelated, but complementary, businesses with iconic brand names: tobacco (Liggett Group) and real estate (Douglas Elliman)
- History of strong earnings, and Adjusted EBITDA has increased from \$178.3 million in 2011(1) to \$260.6 million for the twelve months ended June 30, 2019(2)
  - Tobacco Adjusted EBITDA of \$258.3 million for the twelve months ended June 30, 2019<sup>(3)</sup>
  - Douglas Elliman, which is now a wholly-owned subsidiary, produced Revenues of \$793.9 million and Adjusted EBITDA of \$19.2 million for the twelve months ended June 30, 2019<sup>(4)</sup>
- Diversified portfolio of consolidated and non-consolidated real estate investments at New Valley
- Maintains substantial liquidity with cash, marketable securities and long-term investments of \$590 million as of June 30, 2019(5)
- Seasoned management team with average tenure of 26 years with Vector Group
- Management team and directors beneficially own approximately 11% of Vector Group
- Perpetual cost advantage over the largest U.S. tobacco companies annual cost advantage ranged between \$163 million and \$169 million from 2012 to 2018(6)

(1) Vector's Net income for the year ended December 31, 2011 was \$74.5M. Adjusted EBITDA is a Non-GAAP Financial Measure. Please refer to Exhibit 99.2 of the Company's Current Report on Form 8-K, dated November 15, 2016 (Table 2) for a reconciliation of Net income to Adjusted EBITDA is a Non-GAAP Financial Measure. Please refer to Exhibit 99.1 of the Company's Current Report on Form 8-K, filed on August 7, 2019 (Table 2), for a reconciliation of Net income to Adjusted EBITDA is a Non-GAAP Financial Measure. Please refer to Exhibit 99.1 of the Company's Current Report on Form 8-K, filed on August 7, 2019 (Table 2), for a reconciliation of Net income to Adjusted EBITDA is a Non-GAAP Financial Measure. Please refer to Exhibit 99.1 of the Company's Current Report on Form 8-K, filed on August 7, 2019.

(3) All "Liagest" and "Tobacco" financial information in this presentation includes the operations of Liagest Group LLC, Vector Tobacco Inc., and Liagest Vector Brands LLC unless otherwise noted. Tobacco Adjusted EBITDA is a Non-GAAP Financial Measure. Please refer to Exhibit 99.1 of the Company's Current Report on Form 8-K, filed on August 7, 2019.

(4) Douglas Ellimon's Net income was \$12.1 million for the twelve months ended June 30, 2019. Adjusted EBITDA is a Non-GAAP Financial Measure. Please refer to Exhibit 99.1 of the Company's Current Report on Form 8-K, filed on August 7, 2019, for a reconciliation of Adjusted EBITDA is a Non-GAAP Financial Measure. Please refer to Exhibit 99.1 of the Company's Current Report on Form 8-K, filed on August 7, 2019, for a reconciliation of Adjusted EBITDA is a Non-GAAP Financial Measure. Please refer to Exhibit 99.1 of the Company's Current Report on Form 8-K, filed on August 7, 2019, for a reconciliation of Adjusted EBITDA is a Non-GAAP Financial Measure. Please refer to Exhibit 99.1 of the Company's Current Report on Form 8-K, filed on August 7, 2019, for a reconciliation of Adjusted EBITDA is a Non-GAAP Financial Measure. Please refer to Exhibit 99.1 of the Company's Current





# LIGGETT GROUP OVERVIEW

- Fourth-largest U.S. tobacco company; founded in 1873
  - Core Discount Brands Eagle 20's, Pyramid, Grand Prix, Liggett Select and Eve
  - Partner Brands USA, Bronson and Tourney
- Consistent and strong cash flow
  - Tobacco Adjusted EBITDA of \$258.3 million for the twelve months ended June 30, 2019<sup>(1)</sup>
  - Low capital requirements with capital expenditures of \$5.3 million related to tobacco operations for the twelve months ended June 30, 2019
- Current cost advantage of approximately \$0.74 per pack<sup>(2)</sup> compared to the largest U.S. tobacco companies
  expected to maintain volume and drive profit in core brands
  - Pursuant to the MSA, Liggett has no payment obligations unless its market share exceeds a market share exemption of approximately 1.65% of total cigarettes sold in the United States, and Vector Tobacco has no payment obligations unless its market share exceeds a market share exemption of approximately 0.28% of total cigarettes sold in the United States
  - MSA exemption annual cost advantage ranged between \$163 million and \$169 million for Liggett and Vector Tobacco from 2012 to 2018





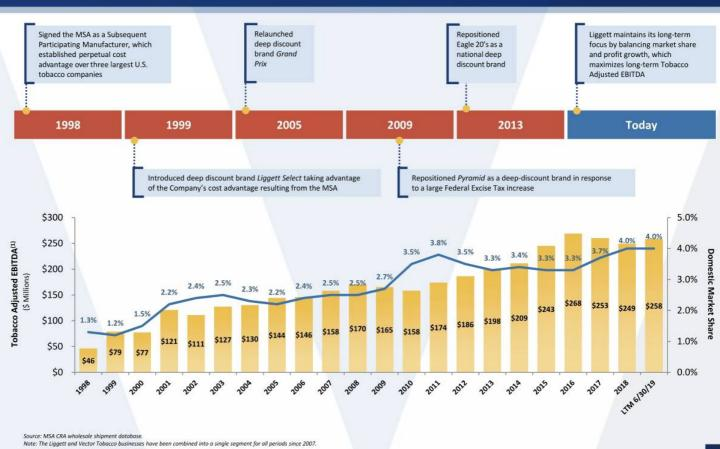








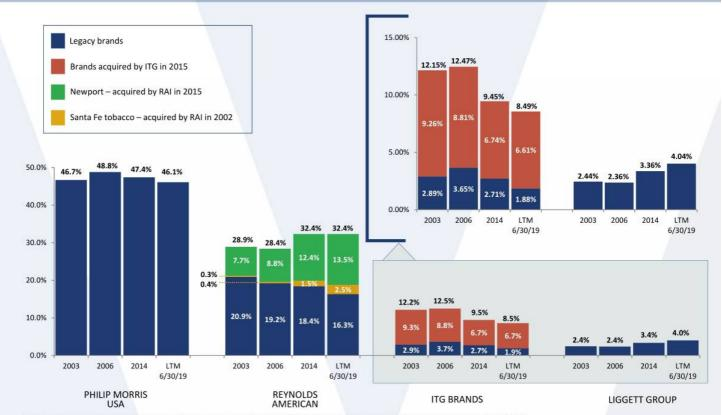
# LIGGETT GROUP HISTORY



(1) Tobacco Adjusted EBITDA is a Non-GAAP Financial Measure and is defined in Table 2 of Exhibit 99.1 of the Company's Current Reports on Form 8-K, filed on August 7, 2019 as well as Table 2 to Exhibit 99.2 of the Company's Current Report son Form 8-K, dated October 2, 2015, November 15, 2016, March 1, 2018, June 14, 2018, September 28, 2018 and February 28, 2019.



# **ADJUSTED U.S. TOBACCO INDUSTRY MARKET SHARE**



Source: The Maxwell Report's sales estimates for the cigarette Industry for the years ended 2003 (February 2004), 2006 (February 2007) and 2014 (March 2015) and internal estimates for LTM 6/30/2019.
Actual Market Share in 2003, 2006 and 2014 reported in the Maxwell Report for Reynolds American was 2.9%, 27.6% and 2.1%, respectively, and, 27%, respectively, Adjusted market share for Reynolds American was 2.9%, 27% on 2.1%, respectively, and 2.7%, respectively. Adjusted market share of Reynolds American in 2003 includes the market share of Reynolds American in 2003 includes the market share of Brown & Williamson, which was acquired by Reynolds American in 2004. In 2015, Reynolds American acquired Lorillard Tobacco Company, which manufactured the Newport brand, and sold a portfolio of brands, including the Winston, Salem, Kool and Maverick brands to TIG

Brands.
(2) Does not include smaller manufacturers, whose cumulative market shares were 9.8%, 7.9%, 8.9% and 9.0% in 2003, 2006, 2014 and LTM 6/30/2019, respectively.



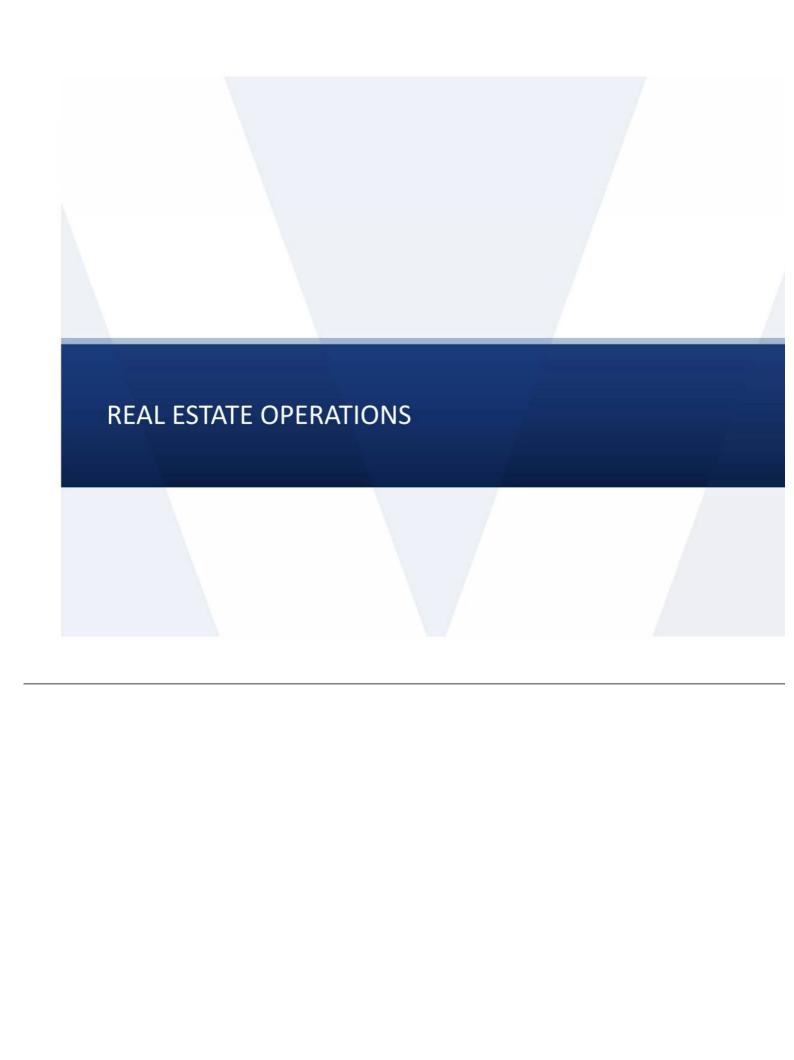
# **TOBACCO LITIGATION AND REGULATORY UPDATES**

## Litigation

- In 2013, Liggett reached a settlement with approximately 4,900 *Engle* progeny plaintiffs, which represented a substantial portion of Liggett's pending litigation
  - Liggett agreed to pay \$60 million in a lump sum in 2014 and the balance in installments of \$3.4 million in each of the following 14 years (2015 – 2028)
- Liggett has resolved all but approximately 60 Engle progeny cases as of June 30, 2019
- Liggett is also a defendant in 36 non-Engle smoking-related individual cases and three smoking-related actions where either a class had been certified or plaintiffs were seeking class certification
- The Mississippi Attorney General has filed a motion to enforce Mississippi's 1996 settlement agreement with Liggett and alleged that Liggett owes Mississippi at least \$27 million in damages (including interest at January 2016).

# Regulatory

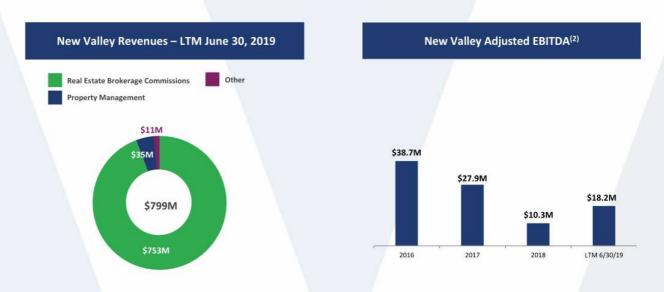
- · Since 1998, the MSA has restricted the advertising and marketing of tobacco products
- In 2009, Family Smoking Prevention and Tobacco Control Act granted the FDA power to regulate the manufacture, sale, marketing and packaging of tobacco products
  - FDA is prohibited from issuing regulations that ban cigarettes
  - In 2018, FDA issued a Notice of Proposed Rulemaking to consider reducing nicotine in tobacco
- Federal Excise Tax is \$1.01/pack (since April 1, 2009) and additional state and municipal excise taxes exist





# **REAL ESTATE OVERVIEW**

- New Valley, which now owns 100% of Douglas Elliman Realty, LLC, is a diversified real estate company that is seeking to acquire or invest in additional real estate properties or projects
- New Valley has invested approximately \$156 million<sup>(1)</sup>, as of June 30, 2019, in a broad portfolio of real estate projects



(1) Net of cash returned.
(2) New Valley's net income was \$13.5M, \$37.6M, \$14.8M and \$26.6M for the periods presented. Adjusted EBITDA is a non-GAAP financial measure. For a reconciliation of Net income to Adjusted EBITDA, please see Vector Group Ltd.'s Current Reports on Forms 8-K, filed on March 1, 2017, June 14, 2018, February 28, 2019, Moy 3, 2019 and August 7, 2019 and Form 10-K for the fiscal year ended December 31, 2018 and Form 10-Q for the quarterly period ended June 30, 2019 (Commission File Number 1-5759) as well as the Disclaimer to this document on Page 2. New Valley's Adjusted EBITDA on tinclude an allocation of Vector Group Ltd.'s Corporate and Other Expenses (for purposes of computing Adjusted EBITDA) of \$12.0M, \$13.0M. \$14.1M and \$16.0M for the periods presented, respectively.



# **DOUGLAS ELLIMAN REALTY, LLC**

- Largest residential real estate brokerage firm in the highly competitive New York metropolitan area and fourth-largest residential brokerage firm in the U.S.
- Douglas Elliman has more than 7,000 affiliated agents and approximately 115 offices in the U.S.
- Alliance with Knight Frank provides a network with 512 offices across 60 countries with approximately 19,000 affiliated agents
- Also offers title and settlement services, relocation services, and residential property management services through various subsidiaries









Douglas Elliman Adjusted EBITDA(1)

(1) Douglas Elliman's net income was \$21.1M, \$37.6M, \$14.8M and \$12.1M for the periods presented. Adjusted EBITDA is a non-GAAP financial measure. For a reconciliation of Adjusted EBITDA to net income, please see Vector Group Ltd.'s Current Reports on Forms 8-K, filed on March 1, 2017, June 14, 2018. February 28, 2019, May 3, 2018 and August 7, 2019, Form 10-K for the fiscal year ended December 31, 2018 and Form 10-Q for the quarterly period ended June 30, 2019 (Commission File Number 1-5759) as well as the Disclaimer to this document on Page 2.

# NEW VALLEY'S REAL ESTATE INVESTMENTS AT JUNE 30, 2019



(1) For the percentage of each real estate project owned, please refer to the "Summary of Real Estate Investments" section of Item 2 - Me for the period ended June 30, 2019 (Commission File Number 1-5759).



# NEW VALLEY'S REAL ESTATE INVESTMENTS IN NEW YORK CITY (1)



- 1. The Marquand Upper East Side
- 10 Madison Square West Flatiron District/NoMad (in liquidation)
- 3. 11 Beach Street TriBeCa
- 4. 20 Times Square Times Square (in liquidation)
- 5. 111 Murray Street TriBeCa
- 6. 160 Leroy Street Greenwich Village
- 7. 215 Chrystie Street Lower East Side
- 8. The Dutch Long Island City
- 9. 1 QPS Tower Long Island City (in liquidation)
- 10. Park Lane Hotel Central Park South
- 11. 125 Greenwich Street Financial District
- 12. The XI (formerly "The Eleventh") West Chelsea
- 13. 15 East 19th Street (formerly "New Brookland") Brooklyn
- 14. The Dime (Havemeyer Street) Brooklyn
- 15. 352 6th Avenue Brooklyn
- 16. 9 DeKalb Brooklyn
- 17. Meatpacking Plaza Meatpacking District

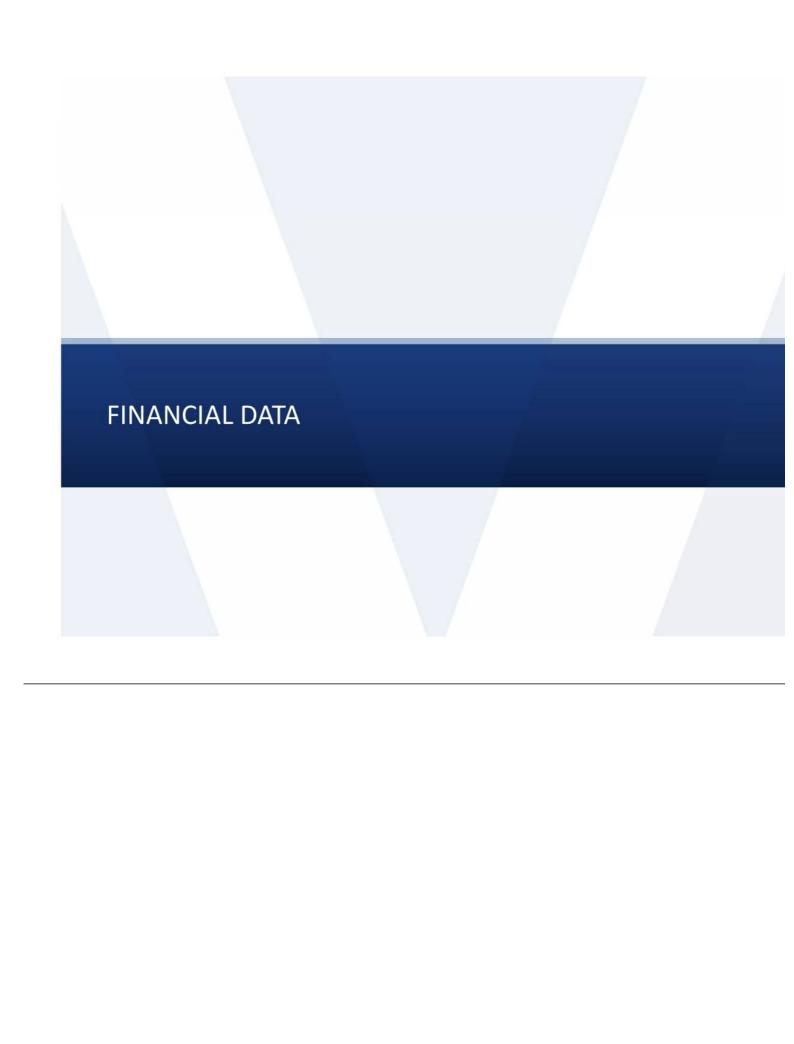
(1) For the percentage of each real estate project owned, please refer to the "Summary of Real Estate Investments" section of Item 7 - Management's Discussion and Analysis of Financial Condition and Results of Operations - of Vector Group Ltd.'s Form 10-Q for the period ended June 30, 2019 (Commission File Number 1-5759).



# NEW VALLEY'S REAL ESTATE SUMMARY AS OF JUNE 30, 2019

	Net ca	sh invested	Cummı earnings		Carrying	value <sup>(2)(3)</sup>	Projected construction end date	Range of ownership	Number of investments
Land owned									
New York City SMSA	\$	17,203 2,425	\$	7,584	\$	17,203 10,009	N/A N/A	100.0% 100.0%	1
All other U.S. areas	4		-		40		N/A	100.0%	
	\$	19,628	\$	7,584	\$	27,212			2
Condominium and Mixed Use Development (N	linority inter								
New York City SMSA	\$	19,187	\$	69,090	\$	88,277	2019 - 2020	3.1% - 49.5%	15
All other U.S. areas		26,384	-	4,367	-	30,751	2019 - 2020	15% - 48.5%	4
	\$	45,571	\$	73,457	\$	119,028			19
Apartments (Minority Interest owned)									
New York City SMSA	\$	19	\$		\$	-	N/A	N/A	
All other U.S. areas		(899)		899			N/A	7.6% - 16.3%	2
	\$	(899)	\$	899	\$				2
Hotels (Minority interest owned)									
New York City SMSA	\$	4,651	\$	(1,570)	\$	3,081	N/A	5.2% - 18.4%	3
All other U.S. areas		6,048		(4,078)		1,970	N/A	15%	1
International	-	7,948		(689)		7,259	N/A	49%	1
	\$	18,647	\$	(6,337)	\$	12,310			5
Commercial and Other (Minority interest own	ned)								
New York City SMSA	\$	(7,461)	\$	11,792	\$	4,331	N/A	45.4-49%	3
All other U.S. areas		4,972		2,382		7,354	N/A	1.6%	1
	\$	(2,489)	\$	14,174	\$	11,685			4
Total	\$	80,458	\$	89,777	\$	170,235			32
Summary						11			
New York City SMSA	\$	33,580	S	79,312	\$	112,892			22
All other U.S. areas	08700	38,930	100	11,154	0,0	50,084			9
International		7,948		(689)		7,259			1
	\$	80,458	Ś	89,777	\$	170,235			32

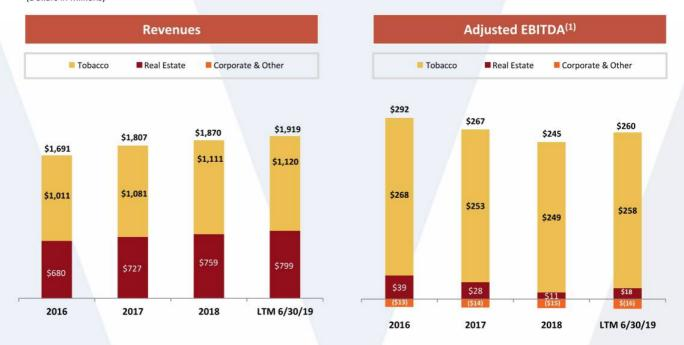
<sup>(1)</sup> For the percentage of each real estate project owned, please refer to the "Sumr the period ended June 30, 2019 (Commission File Number 1-5759). (2) Includes interest expense capitalized to real estate ventures of \$22,582. (3) Carrying value includes non-controlling interest of \$488.



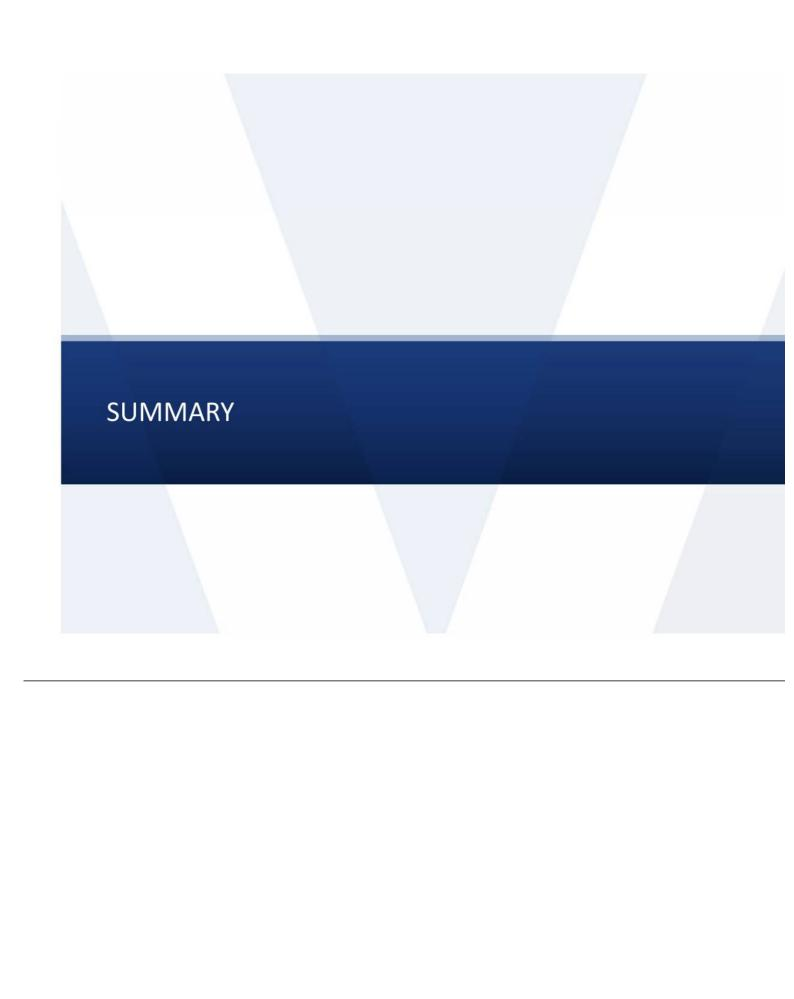


# **ADJUSTED HISTORICAL FINANCIAL DATA**





(1) Vector's Net Income for the periods presented was \$71.1, \$84.6, \$58.1 and \$87.3 respectively Adjusted Revenues and Adjusted EBITDA are Non-GAAP Financial Measures. Please refer to the Company's Current Report on Forms 8-K, filed on June 14, 2018, February 28, 2019, May 3, 2019 and August 7, 2019 (Exhibit 99.1) for a reconciliation of Non-GAAP financial measures to GAAP as well as the Disclaimer to this document on Page 2.





VECTOR GROUP LT

# **SUMMARY**

- Vector Group, a holding company owning Tobacco and Real Estate businesses and holding consolidated cash, investment securities and long-term investments of \$590 million at June 30, 2019
  - Vector's management team has an average tenure of 26 years with the Company and, along with directors, beneficially owns approximately 11% of Vector's common stock

- Tobacco segment
  - Liggett is the fourthlargest U.S. Cigarette company with 4.0% wholesale market share and 4.2% retail market share over LTM June 30, 2019.
  - Only major U.S. cigarette manufacturer to increase both market share and unit volumes over the last 10 years
  - \$258 million<sup>(1)</sup> of Adjusted EBITDA over LTM June 30, 2019.

- Real Estate segment
  - New Valley owns a diversified portfolio of consolidated and nonconsolidated real estate investments totaling \$170 million at June 30, 2019.
  - Douglas Elliman Realty
    - Largest residential real estate brokerage firm in New York Metropolitan area and fourth-largest residential brokerage firm in the U.S.
    - Closed sales volume of \$29.2 billion over LTM 6/30/19
    - Revenues have increased from \$541 million in 2014 to \$794 million over LTM 6/30/19



Vector Group Ltd. owns Liggett Group, Vector Tobacco and New Valley. New Valley now owns 100% of Douglas Elliman.



#### **TOBACCO**

- Fourth-largest cigarette manufacturer in the U.S. with a strong family of brands Pyramid, Grand Prix, Liggett Select, Eve and Eagle 20's - representing 14% share of the discount market.
- Focused on brand strength and long-term profit growth, while continuing to evaluate opportunities to pursue incremental volume and margin growth.
- Annual cost advantage due to favorable treatment under the Master Settlement Agreement that ranged between \$163 million and \$169 million from 2012 to 2018.
- The only cigarette company to have reached a comprehensive settlement resolving substantially all of the individual Engle progeny product liability cases pending in Florida. The Engle progeny cases have represented a substantial portion of Liggett's pending litigation.











#### **REAL ESTATE**

- New Valley, which owns Douglas Elliman Realty, LLC, is a diversified real estate company that is seeking to acquire or invest in additional real estate properties or projects.
- New Valley has invested approximately \$156 million, as of June 30, 2019, in a broad portfolio of real estate investments.
- Douglas Elliman is the largest residential real estate brokerage firm in the New York metropolitan area and the fourth-largest in the U.S.
- Douglas Elliman's closings totaled \$29.2 billion for the last 12 months ended June 30, 2019, and it has more than 7,000 affiliated agents and approximately 115 offices throughout the New York metropolitan area, South Florida, Southern California, Aspen, Greenwich, and Massachusetts.





#### **EXECUTIVE MANAGEMENT**

#### Howard M. Lorher

President and Chief Executive Officer

#### Richard J. Lampen

Executive Vice President

#### J. Bryant Kirkland III

enior Vice President, Chief Financial Officer and Treasurer

#### Marc N. Bell

Senior Vice President, General Counsel and Secretary

#### Ronald J. Bernstein

President and Chief Executive Officer of Liggett Vector Brands

#### COMPANY HIGHLIGHTS

- Headquartered in Miami with an executive office in Manhattan and tobacco operations in North Carolina
- · Employs approximately 1,500 people
- Executive management and directors beneficially own 11% of the Company
- Reported cash of \$3242 million and investments with fair value of \$266 million at June 30, 2019.
- Recognized as one of America's Most Trustworthy Companies by Forbes in 2013

#### Adjusted EBITDA



#### Revenues LTM 6/30/19







#### NEWALLEY

This summary contains certain forward-booking statements within the meaning of the Phristale Sociolities Elligation Reliand Reliand to the defended these forward-booking statements using words such as "could" and similar expressions. These statements current besides. Accordingly, such forward-booking statements invoke innovant and unknown misst, uncertainties and other felotic active and others. Felotic active and others felotic active and others felotic active active active active and others. Felotic active active

Contact: Emily Claffey / Ben Spicehandler / Columbia Clancy of Sard Verbinnen & Co (212) 687-8080

vectorgroupltd.com

Vector's net income for the periods presented was \$71.1, \$84.6, \$58.1 and \$87.3 res (Exhibit 99.1) for a reconciliation of Non-GAAP financial measures to GAAP.

udes cash at Douglas Elliman, a wholly-owned subsidiary, of \$79 million and cash at Liggett, a wholly-owned subsidiary, of \$69 million













New Valley LLC, the real estate subsidiary of Vector Group Ltd. (NYSE: VGR), owns real estate and now owns 100% of Douglas Elliman, the largest residential brokerage firm in the New York metropolitan area, as well as a minority stake<sup>1</sup> in numerous real estate investments.

# **NEW VALLEY REAL ESTATE INVESTMENTS**<sup>1</sup>

New Valley has invested approximately \$156 million, as of June 30, 2019, in a broad portfolio of real estate projects.

# 

#### **DOUGLAS ELLIMAN**

- Largest residential real estate brokerage firm in New York metropolitan area and fourth-largest in the United States.
- Closings of \$29.2 billion for the last 12 months ended June 30, 2019; Douglas Elliman has
  more than 7,000 affiliated agents and approximately 115 offices throughout the New York
  metropolitan area, South Florida, Southern California, Aspen, Greenwich, and Massachusetts.
- Maintains an alliance with Knight Frank— the largest independent residential brokerage in the United Kingdom— to jointly market high-end properties, providing a network with 512 offices across 60 countries with approximately 19,000 affiliated agents.
- Revenues and Adjusted EBITDA of Douglas Elliman of \$794 million and \$19.2 million, respectively, for the last 12 months ended June 30, 2019.

#### New Valley's New York Real Estate Investments<sup>2</sup>

- 1. The Marquand Upper East Side
- 2. 10 Madison Square West Flatiron District/NoMad (in liquidation)
- 3. 11 Beach Street TriBeCa
- 4. 20 Times Square Times Square (in liquidation)
- 5. 111 Murray Street TriBeCa
- 6. 160 Leroy Street Greenwich Village
- 7. 215 Chrystie Street Lower East Side
- 8. The Dutch Long Island City
- 9. 1 QPS Tower Long Island City (in liquidation)
  10. Park Lane Hotel Central Park South
- 11. 125 Greenwich Street Financial District
- 12. The XI (formerly "The Eleventh") West Chelsea
- 13. 15 East 19th Street (formerly "New Brookland") Brooklyn
- 14. The Dime (Havemeyer Street) Brooklyn
- 15. 352 6th Avenue Brooklyn
- 16. 9 DeKalb Brooklyn
- 17. Meatpacking Plaza Meatpacking District

#### International Investments

Coral Beach and Tennis Club Bermuda

#### EXECUTIVE MANAGEMENT

#### Howard M. Lorber

President and Chief Executive Officer

#### Richard J. Lampen

Executive Vice President

#### J. Bryant Kirkland III

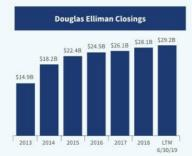
Senior Vice President, Chief Financial Officer and Treasurer

#### Marc N Bell

Senior Vice President, Secretary and General Counsel

## COMPANY HIGHLIGHTS

- Executive offices in Manhattan and Miami
- Employs approximately 1,000 people







Please refor to Vector Group Ltd.'s Form 10-Q (Commission File Number 1-3799) for the period ended June 30, 2019 in the section "Summary of Real Estate Investments" in Item 2 - Management's Discussion and Analysis of Financial Condition and Results of Operations.

For the penetrings of earth real estates project owned, please refer to the "Summary of Real Estate Investments" Secussion and Analysis of Financial Condition and Results of Operations—of Vector Group Ltd is Form 19-Q for the print of Please (Inches) and Please

Contact: Emily Claffey / Ben Spicehandler / Columbia Clancy of Sard Verbinnen & Co (212) 687-8080

newvalley.com