## UNITED STATES SECURITIES AND EXCHANGE COMMISSION

Washington, D.C. 20549

### FORM 8-K

CURRENT REPORT
Pursuant to Section 13 or 15(d) of the
Securities Exchange Act of 1934

Date of Report (Date of earliest event reported): August 14, 2020

## **VECTOR GROUP LTD.**

(Exact Name of Registrant as Specified in Its Charter)

Delaware
(State or Other Jurisdiction of Incorporation)

	1-5759					65-0	949535	
	(Commission File Number)			•		(I.R.S. Employer	Identification No.)	
	4400 Biscayne Boulevard	Miami	Florida			3.	3137	
	(Address of Principal Executive Offi	ces)		•		(Zip	Code)	
			(Registrant's Telephone		Including Area Code)			
Check the app	propriate box below if the Form 8-K filing is intended	o simultaneously	y satisfy the filing obligati	ion of the	registrant under any of the following	provisions (see C	General Instruction A.2. below):	
	Written communications pursuant to Rule 425 under the Securities Act (17 CFR 230.425)							
	Soliciting material pursuant to Rule 14a-12 under the Exchange Act (17 CFR 240.14a-12)							
	Pre-commencement communications pursuant to Rule 14d-2(b) under the Exchange Act (17 CFR 240.14d-2(b))							
	Pre-commencement communications pursuant to Rule 13e-4(c) under the Exchange Act (17 CFR 240.13e-4(c))							
			Securities Registered I	Pursuan	t to 12(b) of the Act:			
	Title	of each class:			Т	ading	Name of each exchange	
						nbol(s)	on which registered:	
Common stock, par	value \$0.10 per share					/GR	New York Stock Exchange	
Indicate by che chapter).	eck mark whether the registrant is an emerging growth	company as def	fined in Rule 405 of the Se	ecurities .	Act of 1933 (§230.405 of this chapter	or Rule 12b-2 o	f the Securities Exchange Act of 1934 (§240.12b-2 of this	
Emerging grov	wth company							
If an emerging of the Exchange A		rant has elected i	not to use the extended tra	ansition p	eriod for complying with any new or	evised financial	accounting standards provided pursuant to Section 13(a)	

#### tem 7.01. Regulation FD Disclosure.

Vector Group Ltd. (NYSE:VGR) (the "Company") has prepared materials for presentations to investors. The materials are furnished (not filed) as Exhibits 99.1, 99.2 and 99.3 to this Current Report on Form 8-K pursuant to Regulation FD

#### Non-GAAP Financial Measures

Exhibits 99.1, 99.2 and 99.3 contain the Non-GAAP Financial Measures discussed below.

Please refer to Current Reports on Form 8-K dated August 6, 2020, February 28, 2020, November 5, 2019, October 4, 2019, May 3, 2019, and February 28, 2019 for reconciliations of financial measures prepared in accordance with GAAP to Non-GAAP Financial Measures. Non-GAAP Financial Measures include adjustments for litigation settlements and judgments, restructuring charges, settlements of long-standing disputes related to the Master Settlement and proposed in the Tobacco segment, stock-based compensation expense (for purposes of Adjusted EBITDA only), impairment charges of goodwill and intangible assess, net interest expense capitalized to real estate ventures, the derivative associated with the 2018 acquisition of 29.41% of Douglas Elliman Realty, LLC, non-cash interest expense associated with the Company's convertible debt, the purchase accounting associated with the Company's 2013 acquisition of an additional 20.59% interest in Douglas Elliman Realty, LLC, and the impact of non-controlling interest associated with the 29.41% of Douglas Elliman Realty, LLC that was purchased by the Company on December 31, 2018

Adjusted EBITDA, Adjusted Operating Income, Tobacco Adjusted EBITDA, New Valley LLC Adjusted EBITDA and Douglas Elliman Realty, LLC Adjusted EBITDA (hereafter, referred to as "the Non-GAAP Financial Measures") are financial measures not prepared in accordance with generally accepted accounting principles ("GAAP"). The Company believes that the Non-GAAP Financial Measures are important measures that supplement discussions and analysis of its results of operations and enhances an understanding of its operating performance. The Company believes the Non-GAAP Financial Measures provide investors and analysts with a useful measure of operating results unaffected by differences in capital structures and ages of related assets among otherwise comparable companies. A key strategy of the Company is its ability to move into new markets and therefore gross revenues provide information with respect to the Company's ability to achieve its strategic objectives.

Management uses the Non-GAAP Financial Measures as measures to review and assess operating performance of the Company's business, and management and investors should review both the overall performance (GAAP met income) and the operating performance (the Non-GAAP Financial Measures) of the Company's business. While management considers the Non-GAAP Financial Measures to be important, they should be considered in addition to, but not as substitutes for or superior to, other measures of financial performance prepared in accordance with GAAP, such as operating income, net income and cash flows from operations. In addition, the Non-GAAP Financial Measures are susceptible to varying calculations and the Company's measurement of the Non-GAAP Financial Measures may not be comparable to those of other companies.

EBITDA is defined as net income before interest, taxes, depreciation and amortization. Adjusted EBITDA is EBITDA, as defined above, and as adjusted for changes in fair value of derivatives embedded with convertible debt, equity in earnings (losses) on long-term investments, net gains (losses) recognized on investment securities, equity in earnings (losses) from real estate joint ventures, loss on extinguishment of debt, stock-based compensation expense (for purposes of Adjusted EBITDA only), litigation settlement and judgment expense, settlements of long-standing disputes related to the MSA, purchase accounting adjustments, restructuring charges, impairments of goodwill and intangible assets, and other charges.

New Valley LLC ("New Valley"), the real estate subsidiary of the Company, owns real estate and Douglas Elliman, the largest residential brokerage firm in the New York metropolitan area, as well as a minority stake in numerous real estate investments. New Valley LLC Adjusted EBITDA is defined as the portion of Adjusted EBITDA that relates to New Valley. New Valley's Adjusted EBITDA does not include an allocation of expenses from the Corporate and Other segment of Vector Group Ltd.

### Forward-Looking Statements

This Current Report on Form 8-K contains forward-looking statements, which involve risk and uncertainties. The words "could", "believe," "expect," "estimate," "may," "will," "could," "plan," or "continue" and similar expressions are intended to identify forward-looking statements. The Company's actual results could differ significantly from the results discussed in such forward-looking statements. Factors that could cause or contribute to such differences in results and outcomes include, without limitation, those discussed under the heading "Risk Factors" in the Company's Annual Report on Form 10-K for the year ended December 31, 2019 and in the Company's Form 10-Q for the quarterly period and six months ended June 30, 2020. Readers are urged not to place undue reliance on these forward-looking statements, which speak only as of the date of this Current Report on Form 8-K. The Company undertakes no obligation to (and expressly disclaims any obligation to) revise or update any forward-looking statement, whether as a result of new information, subsequent events, or otherwise (except as may be required by law), in order to reflect any event or circumstance which may arise after the date of this Current Report on Form 8-K.

#### Item 9.01. Financial Statements and Exhibits

(c) Exhibit.

 Exhibit No.
 Exhibit

 99.1
 Investor presentation of Vector Group Ltd. dated August 2020 (furnished pursuant to Regulation FD).

 99.2
 Fact Sheet of Vector Group Ltd. dated August 2020 (furnished pursuant to Regulation FD).

 99.3
 Fact Sheet of New Valley LLC dated August 2020 (furnished pursuant to Regulation FD).

 104
 Cover Page Interactive Data File (embedded within the Inline XBRL document)

### SIGNATURE

Pursuant to the requirements of the Securities Exchange Act of 1934, as amended, the registrant has duly caused this report to be signed on its behalf by the undersigned hereunto duly authorized.

### VECTOR GROUP LTD.

By: /s/ J. Bryant Kirkland III

J. Bryant Kirkland III

Senior Vice President, Treasurer and Chief Financial Officer

Date: August 14, 2020





## **INVESTOR PRESENTATION**

August 2020



### **DISCLAIMER**

This document and any related oral presentation does not constitute an offer or invitation to subscribe for, purchase or otherwise acquire any equity or debt securities or other instruments of Vector Group Ltd. ("Vector," "Vector Group Ltd." or "the Company") or its subsidiaries and nothing contained herein or its presentation shall form the basis of any contract or commitment whatsoever.

The distribution of this document and any related oral presentation in certain jurisdictions may be restricted by law and persons into whose possession this document or any related oral presentation comes should inform themselves about, and observe, any such restriction. Any failure to comply with these restrictions may constitute a violation of the laws of any such other jurisdiction.

The information contained herein does not constitute investment, legal, accounting, regulatory, taxation or other advice and the information does not take into account your investment objectives or legal, accounting, regulatory, taxation or financial situation or particular needs. You are solely responsible for forming your own opinions and conclusions on such matters and the market and for making your own independent assessment of the information. You are solely responsible for seeking independent professional advice in relation to the information and any action taken on the basis of the information.

The following presentation may contain "forward-looking statements," including any statements that may be contained in the presentation that reflect Vector's expectations or beliefs with respect to future events and financial performance, such as the impact of the Covid-19 pandemic on the Company's business and operations. These forward-looking statements are subject to certain risks and uncertainties that could cause actual results to differ materially from those contained in any forward-looking statement made by or on behalf of the Company, including the risk that changes in Vector's capital expenditures impact its expected free cash flow and the other risk factors described in Vector's annual report on Form 10-K for the year ended December 31, 2019, as filed with the SEC, and quarterly report on Form 10-Q for the period ended June 30, 2020, as filed with the SEC. Please also refer to Vector's Current Reports on Forms 8-K, filed on October 2, 2015, November 15, 2016, March 1, 2017, May 3, 2018, June 14, 2018, September 28, 2018, February 28, 2019, May 3, 2019, October 4, 2019, February 28, 2020 and August 6, 2020 (Commission File Number 1-05759) as filed with the SEC for information, including cautionary and explanatory language, relating to Non-GAAP Financial Measures in this Presentation labeled "Adjusted".

Results actually achieved may differ materially from expected results included in these forward-looking statements as a result of these or other factors. Due to such uncertainties and risks, potential investors are cautioned not to place undue reliance on such forward-looking statements, which speak only as of the date on which such statements are made. The Company disclaims any obligation to, and does not undertake to, update or revise and forward-looking statements in this presentation.



### **INVESTMENT HIGHLIGHTS & PORTFOLIO**

### Overview

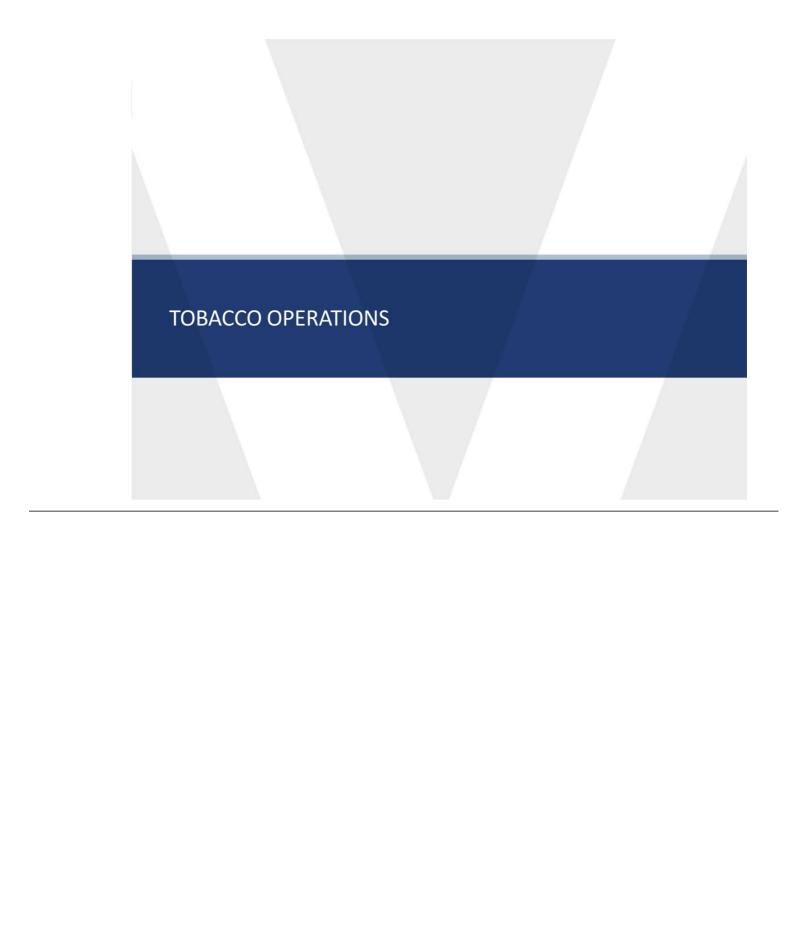
- Diversified Holding Company with two unrelated, but complementary, businesses with iconic brand names: tobacco (Liggett Group) and real estate (Douglas Elliman)
- History of strong earnings with Adjusted EBITDA of \$262.9 million for the twelve months ended June 30, 2020<sup>(1)</sup>
  - Tobacco Adjusted EBITDA of \$289.7 million for the twelve months ended June 30, 2020<sup>(2)</sup>
  - Douglas Elliman produced Revenues of \$677.8 million and Adjusted EBITDA loss of \$11.1 million for the twelve months ended June 30, 2020<sup>(3)</sup>
- Diversified portfolio of consolidated and non-consolidated real estate investments at New Valley
- Maintains substantial liquidity with cash, marketable securities and long-term investments of \$677 million (including cash of \$218 million at Liggett and \$61 million at Douglas Elliman) as of June 30, 2020. (Balances include \$132 million of deferred federal excise tax payments, which will be paid during the third quarter of 2020.)
- Management team and directors beneficially own approximately 9% of Vector Group
- Perpetual cost advantage over the largest U.S. tobacco companies annual cost advantage ranged between \$160 million and \$169 million from 2012 to 2019<sup>(4)</sup>

(1) Vector's Net income for the twelve months ended June 30, 2020 was \$69.3 million. Adjusted EBITDA is a Non-GAAP Financial Measure. Please refer to Exhibit 99.1 of the Company's Current Report on Form 8-4, dated August 5, 2020 (Table 2), for a reconciliation of Net income to Adjusted EBITDA as well as the Disclaimer to this document on Page 2.

(2)JAI "Upgett" and "Tobacco" from Tobacco" from Tobacco (Indicated Baltino) in this presentation in this presentation includes the experience of Ligoett Group LLC, Vector Tobacco Inc., and Ligoett Vector Brands LLC unless otherwise noted. Tobacco Adjusted BBITOA is a Non-GAAP Financial Measure and is defined in Tob. 2 and 5 of Enhalt policy to the Company's Current Report on From #K, dated Adjusts \$5,2020.

(3)Distinguish estimation (3) the State Distinguish (3) the State Dist

(4)Cost advantage applies only to cigarettes sold below applicable market share exemption (approximately 1.93% of cigarettes sold in the United States





### LIGGETT GROUP OVERVIEW

- Fourth-largest U.S. tobacco company; founded in 1873
  - Core Discount Brands Eagle 20's, Pyramid, Grand Prix, Liggett Select and Eve
  - Partner Brands USA, Bronson and Tourney
- · Consistent and strong cash flow
  - Tobacco Adjusted EBITDA of \$289.7 million for the twelve months ended June 30, 2020 (1)
  - Low capital requirements with capital expenditures of \$4.4 million related to tobacco operations for the twelve months ended June 30, 2020
- Current cost advantage of approximately \$0.76 per pack<sup>(2)</sup> compared to the largest U.S. tobacco companies
  expected to maintain volume and drive profit in core brands
  - Pursuant to the MSA, Liggett has no payment obligations unless its market share exceeds a market share exemption of approximately 1.65% of total cigarettes sold in the United States, and Vector Tobacco has no payment obligations unless its market share exceeds a market share exemption of approximately 0.28% of total cigarettes sold in the United States
  - MSA exemption annual cost advantage ranged between \$160 million and \$169 million for Liggett and Vector Tobacco from 2012 to 2019





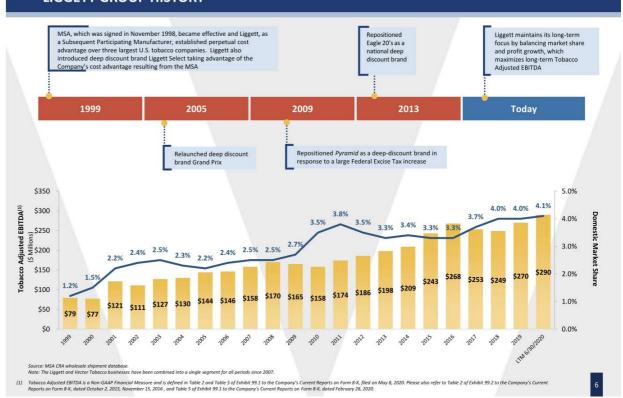






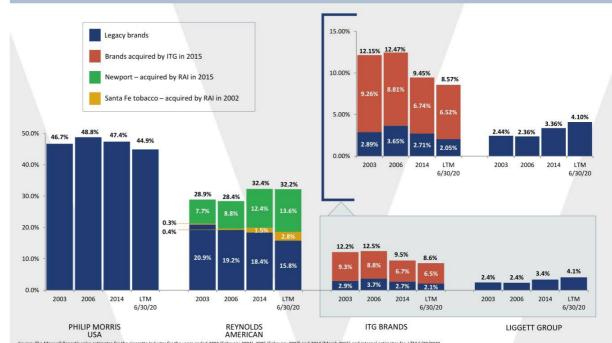
(1) Tobacco Adjusted EBITDA is a Non-GAAP Financial Measure and is defined in the Company's Current Report on Form 8-K, dated August 5, 2020. Please also refer to the Disclaimer to this document on Page 2. Cost advantage only applies to cigarettes sold below applicable market share exemption (approximately 1.93% of total cigarettes sold in the United States).

### LIGGETT GROUP HISTORY





### ADJUSTED U.S. TOBACCO INDUSTRY MARKET SHARE



source: the Maxwell register's saves Estimated by the Copyright of the Maxwell Register of Report for Report f

Does not include smaller manufacturers, whose cumulative market shares were 9.8%, 7.9%, 8.9% and 10.2% in 2003, 2006, 2014 and LTM 6/30/2020, respective.




### **TOBACCO LITIGATION AND REGULATORY UPDATES**

### Litigation

- In 2013, Liggett reached a settlement with approximately 4,900 Engle progeny plaintiffs, which represented a substantial portion of Liggett's pending litigation
  - Liggett agreed to pay \$60 million in a lump sum in 2014 and the balance in installments of \$3.4 million in each of the following 14 years (2015 – 2028)
- Liggett has resolved all but approximately 42 Engle progeny cases as of June 30, 2020
- Liggett is also a defendant in 54 non-Engle smoking-related individual cases and three smoking-related actions where either a class had been certified or plaintiffs were seeking class certification
- The Mississippi Attorney General has filed a motion to enforce Mississippi's 1996 settlement agreement with Liggett and alleged that Liggett owes Mississippi approximately \$35 million in damages (including interest through June 2020)

### Regulatory

- Since 1998, the MSA has restricted the advertising and marketing of tobacco products
- In 2009, Family Smoking Prevention and Tobacco Control Act granted the FDA power to regulate the manufacture, sale, marketing and packaging of tobacco products
  - FDA is prohibited from issuing regulations that ban cigarettes
  - In 2018, FDA issued a Notice of Proposed Rulemaking to consider reducing nicotine in tobacco
- Federal Excise Tax is \$1.01/pack (since April 1, 2009) and additional state and municipal excise taxes exist





### **REAL ESTATE OVERVIEW**

- New Valley, which owns 100% of Douglas Elliman Realty, LLC, is a diversified real estate company that is seeking to acquire or invest in additional real estate properties or projects
- New Valley has invested approximately \$179 million<sup>(1)</sup>, as of June 30, 2020, in a broad portfolio of real estate projects





(1) Net of cash returned.
(2) New Valley's net income (loss) was \$37.6M, \$14.8M, \$(11.4)M and \$(84.5)M for the periods presented, Adjusted EBITDA is a non-GAAP financial measure. For a reconciliation of Net income to Adjusted EBITDA, please see Vector Group Ltd.'s Current Reports or Form 8-K, filed in Most, 2019, and February 28, 2020 and dated August 5, 2020 and form 10-K for the fiscal year ended December 31, 2019 and form 10-Q for the quarterly period ended June 30, 2020, as well as the Discloimer to this document on Page 2. New Valley's Adjusted EBITDA do not include an allocation of Vector Group Ltd.'s Corporate and Other Expenses (for purposes of computing Adjusted EBITDA do not include an allocation of Vector Group Ltd.'s Corporate and Other Expenses (for purposes of computing Adjusted EBITDA) of \$13.0M, \$15.0M, \$17.1M and \$15.6M for the periods presented, respectively.



(\$11.1M)

### **DOUGLAS ELLIMAN REALTY, LLC**

Douglas Elliman

**Closed Sales** 

\$22.4B \$24.5B \$26.1B \$28.8B \$25.3B

· Largest residential real estate brokerage firm in the highly competitive New York metropolitan area and fourthlargest residential brokerage firm in the U.S.

- Douglas Elliman has more than 7,000 affiliated agents and approximately 95 offices in the U.S.
- Alliance with Knight Frank provides a network with approximately 500 offices across 60 countries with approximately 19,000 affiliated agents
- Also offers title and settlement services, relocation services, and residential property management services through various subsidiaries

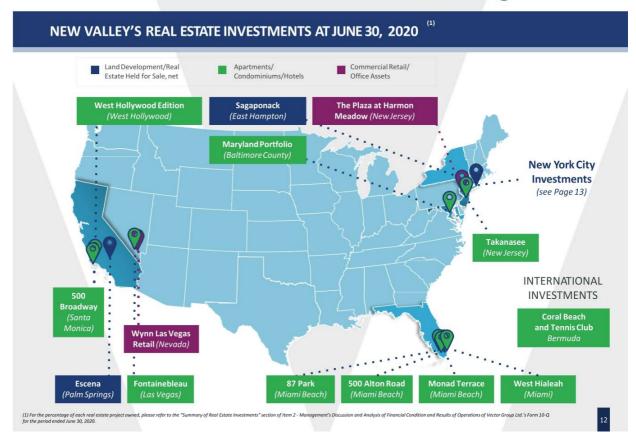


\$678M

Real Estate Brokerage Com Property Management \$4M

\$35M







# NEW VALLEY'S REAL ESTATE INVESTMENTS IN NEW YORK CITY (1)



- 1. 10 Madison Square West Flatiron District/NoMad (in liquidation)
- 2. 11 Beach Street TriBeCa
- 3. 20 Times Square Times Square (in liquidation)
- 4. 111 Murray Street TriBeCa
- 5. 160 Leroy Street Greenwich Village (in liquidation)
- 6. 215 Chrystie Street Lower East Side
- 7. The Dutch Long Island City
- 8. 1 QPS Tower Long Island City (in liquidation)
- 9. Park Lane Hotel Central Park South
- 10. 125 Greenwich Street Financial District
- 11. The XI (formerly "The Eleventh") West Chelsea
- 12. 15 East 19th Street (formerly "New Brookland") Brooklyn
- 13. The Dime (Havemeyer Street) Brooklyn
- 14. 352 6th Avenue Brooklyn
- 15. 9 DeKalb Brooklyn
- 16. Meatpacking Plaza Meatpacking District
- 17. Parker New York Central Park South

1) For the percentage of each free real existe project owned, please refer to the "Summary of Real Estate Investments" section of Item 2 - "Management's Discussion and Analysis of Financial Condition and Results of Operations" of Vector Group Ltd.'s Form



## NEW VALLEY'S REAL ESTATE SUMMARY AS OF JUNE 30, 2020 (1)

### (\$ Thousands)

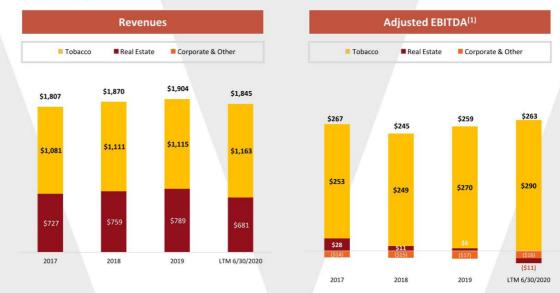
		sh invested / eturned)	Cummulative earnings / (loss) <sup>(2</sup>	) c	arrying value <sup>(2)</sup>	Projected construction end date	Range of ownership	Number of investments
Land owned								
New York City SMSA	\$	19,024	\$ -	\$	19,024	N/A	100.0%	1
All other U.S. areas		2,243	7,60	9	9,852	N/A	100.0%	
	\$	21,267	\$ 7,60	9 \$	28,876			
Condominium and Mixed Use Developm	ent (Minority inte	rest owned)						
New York City SMSA	\$	13,538	\$ 29,31	3 \$	42,851	2020 - 2022	3.1% - 49.5%	14
All other U.S. areas		54,101	(6,66	3)	47,438	2020 - 2024	15% - 77.8%	(
	\$	67,639	\$ 22,65	0 \$	90,289			20
Apartments (Minority Interest owned)								
New York City SMSA	\$	1-0	\$ -	\$		N/A	N/A	-
All other U.S. areas		774	(77	4)	12	N/A	7.60%	
	\$	774	\$ (77	4) \$	= 1			
Hotels (Minority interest owned)								
New York City SMSA	\$	5,131	\$ (2,31	8) \$	2,813	2022	1.0%-18.4%	3
All other U.S. areas		8,356	(78	2)	7,574	N/A	15%	-1
International		6,048	(4,43	8)	1,610	N/A	49%	1
	\$	19,535	\$ (7,53	8) \$	11,997			
Commercial and Other (Minority intere	st owned)				17			-
New York City SMSA	\$	(9,092)	\$ 12,11	8 \$	3,026	N/A	45.4% - 49%	3
All other U.S. areas		4,798	2,76	9	7,567	N/A	1.6%	1
	\$	(4,294)	\$ 14,88	7 \$	10,593			
Total	Š	104,921	\$ 36,83	4 \$	141,755			32
-	<u> </u>	104,321	<del>y</del> 30,63	· -	171,733			
Summary		20.004	A	2 6	29.00			
New York City SMSA All other U.S. areas	\$	28,601			67,714			21
		70,272	2,15		72,431			10
International	-	6,048	(4,43	-	1,610			1
	\$	104,921	\$ 36,83	4 \$	141,755			32





## ADJUSTED HISTORICAL FINANCIAL DATA

### (Dollars in millions)



(1) Vector's Net Income for the periods presented was \$84.6M, \$58.1M, \$101M and \$69.3M, respectively. Adjusted EBITDA are a Non-GAAP Financial Measure. Please refer to the Company's Current Reports on Form 8-K, filed on February 28, 2019, May 3, 2019 and February 28, 2020 and dated August 5, 2020, respectively (Exhibit 99.1) for a reconciliation of Non-GAAP financial measures to GAAP as well as the Discloimer to this document on Page 2.





### **SUMMARY**

- Vector Group, a holding company owning Tobacco and Real Estate businesses and holding consolidated cash, investment securities and long-term investments of \$677 million<sup>(1)</sup> at June 30, 2020 (\$398 million net of cash at Liggett and Douglas Elliman).
  - Vector's management team, along with directors, beneficially owns approximately 9% of Vector's common stock

- Tobacco segment
  - Liggett is the fourth-largest U.S. Cigarette company with 4.1% wholesale market share and 4.3% retail market share over LTM June 30, 2020
  - From April 1, 2010 to March 31, 2020, was the only major U.S. cigarette manufacturer to increase both market share and unit volumes
  - \$290 million<sup>(2)</sup> of Tobacco
     Adjusted EBITDA over LTM
     June 30, 2020

- Real Estate segment
  - New Valley owns a diversified portfolio of consolidated and nonconsolidated real estate investments totaling \$142 million at June 30, 2020
  - Douglas Elliman Realty LLC
    - Largest residential real estate brokerage firm in New York Metropolitan area and fourth-largest residential brokerage firm in the U.S.
    - Closed sales volume of \$25.3 billion over LTM June 30, 2020
    - Revenues have increased from \$541 million in 2014 to \$678 million over LTM June 30, 2020
- At June 30, 2020 the total amount (\$677 million) includes cash at Douglas Eliman of \$61 million, and cash at Liggett of \$218 million. Balances include \$132 million of deferred federal excise tax payments, which will be paid in the third quarter of 2020. Excludes real estate investments.
- Vector's operating income from the tobacco segment for the periods presented was \$281.3 million for the twelve months ended June 30, 2020. Adjusted EBITDA is a Non-GAAP Financial Measure. Please refer to Exhibit 99.1 to the Company's Current Reports on Form 84, dated August 5, 2020 (Tables 2 and 5), and February 28, 2021 (Tables 2 and 5), for a reconclination of Net income to Adjusted EBITDA and a reconclination of operating income from the tobacco segment to Adjusted EBITDA as well as the Discloimer to this document on Page 2.



### ADJUSTED EBITDA RECONCILIATION

### (\$ Millions)

		FYE Dece	mber 31,	LTM 6/30/20
	2017	201	8 20:	19 LTM 6/30/20
let income attributed to Vector Group Ltd.	\$ 84.6	\$ 58.1	\$ 101.0	\$ 69.3
nterest Expense	173.7	203.8	138.4	133.2
ax (Benefit) Expense	(1.6)	21.6	32.8	18.4
Net Income (Loss) Attributed to Non-Controlling Interest	6.2	(0.1)		
Depreciation and Amortization	18.6	18.8	17.9	17.9
BITDA	\$ 281.5	\$ 302.1	\$ 290.1	\$ 238.8
hange in Fair Value of Derivatives Embedded Within Convertible Debt (1)	(35.9)	(45.)	(26.4)	(17.3)
quity in Losses (Earnings) on Long-Term Investments (2)	0.8	(3.2)	(17.0)	(69.7)
let Losses Recognized on Investment Securities	0.7	9.6		
quity in (Earnings) Losses from Real Estate Ventures (3)	(21.4)	(14.4)	19.3	42
oss on Extinguishment of Debt	34.1	4.1	4.3	4.3
tock-Based Compensation Expense (4)	10.9	10.0	9.5	9.2
itigation Settlement and Judgment Expense (Income)(5)	6.6	(1.8)	1.0	0.4
mpact of MSA Settlement (6)	(2.7)	(6.3)		5
rurchase Accounting Adjustments (7)	(2.1)	0.6		
lestructuring Changes (8)		*		3.0
mpairments of Goodwill and Intangible Assets(9)			2	58.3
Other, Net	(5.4)	-10.3	(21.4)	(6.1)
idjusted EBITDA	\$ 266.9	\$ 245.3	259.4	\$ 262.9
let Adjusted EBITDA Attributed to Non-Controlling Interest	(7.6)	(3.3)		
idjustment to reflect additional 29.41% of Douglas Elliman Realty, LLC Adjusted EBITDA (10)	7.7	3.3	8	
Adjusted EBITDA Attributed to Vector	\$ 267.0	\$ 245.3	259.4	\$ 262.9
Operating Income (Loss) by Segment				
Tobacco	\$ 240.4	\$ 246.5	\$ 261.6	\$ 281.3
Real Estate	21.4	3.4	(2.9)	(81.3)
Corporate & Other	(26.2)	(25.9)	(27.6)	(25.8)
Operating Income (Loss)	\$ 235.6	\$ 224.0	231.1	\$ 174.2
Idjusted EBITDA Attributed to Vector by Segment				
obacco	\$ 253.2	\$ 249.2	\$ 270.5	\$ 289.7
teal Estate	28.0	11.2	6.1	(11.1)
Corporate & Other	(14.1)	(15.0)	(17.1)	(15.7)
Adjusted EBITDA Attributed to Vector	\$ 267.0	\$ 245.3	259.4	\$ 262.9

#### Source- Company filings

- (1) Represents income recognized from changes in the fair value of the derivatives embedded in the Company's convertible debt.
- (2) Represents equity in earnings recognized from investments that the Company accounts for under the equity method. Included in the amount are equity in earnings from Castle Brands Inc. of \$16.5 million for the year ended December 31, 2019 and last twelve months ended lune 30 2020.
- [3] Represents equity in (earnings) losses recognized from the Company's investment in certain real estate businesses that are not consolidated in its financial results.
- (5) Represents accruals for settlements of judgment expenses in the Engle progeny tobacco litigation and proceeds received from litigation award at Douglas El
- (b) Represents the Company's tobacco segment's settlement of a long-stranding dispute related to the Master settlement.

  7.1 Apparent represents the Company's concerning dispute represents a company's concerning adjustment represents the Company's concerning a
- (8) Represents restructuring charges related to Douglas Elliman Realty, LLC's realignment of administrative support functions, office locations and business model to serve it clients more efficiently.
- (9) Represents non-cash intensible asset impairment charges within the Real Estate segment related to the Douglas Elliman Realty, LLC reporting unit and trademark.
- (11) Includes Adjusted EBITDA for Douglas Elliman Realty, LLC of \$26.1 million, \$11.3 million, \$5.3 million for the years ended December 31, 2017, 2018, and 2019, respectively, and a loss of \$11.1 million for the last twelve months ended June 30, 2024



Vector Group Ltd. owns Liggett Group, Vector Tobacco and New Valley. New Valley owns 100% of Douglas Elliman.



### **TOBACCO**

- Fourth-largest cigarette manufacturer in the U.S. with a strong family of brands Pyramid,  $\textit{Grand Prix, Liggett Select, Eve} \ \text{and} \ \textit{Eagle 20's} - \text{representing } 14\% \ \text{share of the discount market}.$
- Focused on brand strength and long-term profit growth, while continuing to evaluate opportunities to pursue incremental volume and margin growth.
- Annual cost advantage due to favorable treatment under the Master Settlement Agreement that ranged between \$160 million and \$169 million from 2012 to 2019.
- The only cigarette company to have reached a comprehensive settlement resolving substantially all of the individual  $\it Engle$  progeny product liability cases pending in Florida. The  $\it Engle$  progeny cases have represented a substantial portion of Liggett's pending litigation.











### **REAL ESTATE**

- New Valley, which owns Douglas Elliman Realty, LLC, is a diversified real estate company that is seeking to acquire or invest in additional real estate properties or projects.
- New Valley has invested approximately \$179 million<sup>1</sup>, as of June 30, 2020, in a broad portfolio of real estate projects.
- Douglas Elliman is the largest residential real estate brokerage firm in the New York metropolitan area and the fourth-largest in the U.S.
- Douglas Elliman's closings totaled \$25.3 billion for the last 12 months ended June 30, 2020, and it has more than 7,000 affiliated agents and approximately 95 offices throughout the New York metropolitan area, South Florida, Southern California, and Massachusetts.





#### **EXECUTIVE MANAGEMENT**

### Howard M. Lorber

ident and Chief Executive Officer

#### Richard J. Lampen

### J. Bryant Kirkland III

Senior Vice President, Chief Financial Officer and Treasurer

#### Marc N. Bell

Senior Vice President, General Counsel and Secretary

### Nicholas P. Anson

President and Chief Operating Officer of Liggett

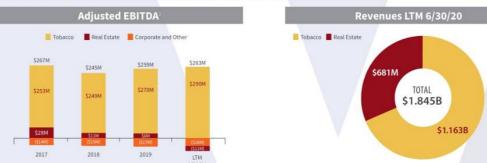
#### J. David Ballard

Senior Vice President, Enterprise Efficiency and CTO

### **COMPANY HIGHLIGHTS**

- Headquartered in Miami with an executive office in Manhattan and tobacco operations
- Executive management and directors beneficially own 9% of the Company
- Reported cash of \$5403 million and investments with fair value of \$137 million at June 30, 2020.
- Recognized as one of America's Most Trustworthy Companies by Forbes in 2013

NEWALLEY





Vector's Net income for the periods presented was \$84.6M, \$58.1M, \$101M and \$69.3M, respectively. Adjusted EBITDA are a Non-GAAP Financial Nessectively (Exhibit 99.1) for a reconciliation of Non-GAAP financial measures to GAAP.

ash at Liggett of \$218 million. Balances include \$132 million of deferred federal excise tax payments, which will be paid during the third guarter of 2020. Excludes real estate in

This summary contains certain freward-looking statements within the meaning of the Private Securities, Litigation Return Act of 1995. We have identified these forward-looking statements using words, such as "could" and similar expressions. These statements effect on countries certain freward-looking statements within the meaning of the Private Securities, Litigation Return Act of 1995. We have identified these forward-looking statements using words, such as "could" and disminest statements effect on a chievement of the direct materially from those expressed in or implied by such statements.

DouglasElliman

Contact: Emily Claffey / Ben Spicehandler / Columbia Clancy of Sard Verbinnen & Co (212) 687-8080















New Valley LLC, the real estate subsidiary of Vector Group Ltd. (NYSE: VGR), owns real estate and owns 100% of Douglas Elliman, the largest residential brokerage firm in the New York metropolitan area, as well as a minority stake1 in numerous real estate projects.

### NEW VALLEY REAL ESTATE INVESTMENTS

New Valley has invested approximately \$179 million<sup>2</sup>, as of June 30, 2020, in a broad portfolio of real estate projects.

### New Valley's Real Estate Investment Portfolio





### **DOUGLAS ELLIMAN**

- Largest residential real estate brokerage firm in New York metropolitan area and fourth-largest in the United States
- Closings of \$25.3 billion for the last 12 months ended June 30, 2020; Douglas Elliman has more than 7,000 affiliated agents and approximately 95 offices throughout the New York metropolitan area, South Florida, Southern California, and Massachusetts.
- Maintains an alliance with Knight Frank—the largest independent residential brokerage in the United Kingdom- to jointly market high-end properties, providing a network with approximately 500 offices across 60 countries with approximately 19,000 affiliated agents.
- Revenues and Adjusted EBITDA (loss) at Douglas Elliman of \$678 million and (\$11.1 million), respectively, for the last 12 months ended June 30, 2020.

#### New Valley's New York Real Estate Investments

- 1. 10 Madison Square West Flatiron District/NoMad (in liquidation)
- 2. 11 Beach Street TriBeCa
- 3. 20 Times Square Times Square (in liquidation)
- 4. 111 Murray Street TriBeCa 5. 160 Leroy Street Greenwich Village (in liquidation)
- 6. 215 Chrystie Street Lower East Side
- 7. The Dutch Long Island City
- 8. 1 QPS Tower Long Island City (in liquidation)
  9. Park Lane Hotel Central Park South
- 10. 125 Greenwich Street Financial District
- 11. The XI (formerly "The Eleventh") West Chelsea
- 12. 15 East 19th Street (formerly "New Brookland") Brooklyn
- 13. The Dime (Havemeyer Street) Brooklyn
- 14. 352 6th Avenue Brooklyn
- 15. 9 DeKalb Brooklyn
- 16. Meatpacking Plaza Meatpacking District
- 17. Parker New York Central Park South

#### International Investments

### **EXECUTIVE MANAGEMENT**

### Howard M. Lorber

President and Chief Executive Officer

#### Richard J. Lampen

### J. Bryant Kirkland III

nt, Chief Financial Officer and Treasurer

#### Marc N. Bell

ent, Secretary and General Counsel

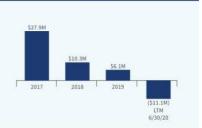
#### J. David Ballard Senior Vice President, Enterprise Efficiency and CTO

COMPANY HIGHLIGHTS Executive offices in Manhattan and Miami





### New Valley Adjusted EBITDA



New Yaley's not income (loss) was \$37.6M, \$14.8M, \$11.4 (M) and \$184.5M for the periods presented. Adjusted EBITDA is a non-GAAP financial measure. For a reconclusion of Net income to Adjusted EBITDA do not include an allocation of Vector Group Ltd.'s Current Reports on Form 8-K, filed on May 3, 2019, and February 28, 2020 and dated Assure 5, 2020 and Form 10-K for the fiscal year ended Describer 51, 2019 and February 28, 2020 and dated Assure 5, 2020 and Form 10-M for the Group Ltd.'s Current Reports on Form 8-K, filed on May 3, 2019, and February 28, 2020 and dated Assured 5, 2020 as well as the Discissment to this document on Plage 2, New Yaley's Adjusted EBITDA do not include an allocation of Vector Group Ltd.'s Corporate and Other Expenses of comments of the Comment of Assured February 28, 2020 and dated Assured 5, 2020 as well as the Discissment to this document on Plage 2, New Yaley's Adjusted EBITDA do not include an allocation of Vector Group Ltd.'s Current Reports on Form 8-K, filed on May 3, 2019, and February 28, 2020 and dated Assured 5, 2020 as well as the Discissment to this document on Plage 2, New Yaley's Adjusted EBITDA do not include an allocation of Vector Group Ltd.'s Current Reports on Form 8-K, filed on May 3, 2019, and February 28, 2020 and dated Assured 5, 2020 as well as the Discissment to this document on Plage 2, New Yaley's Adjusted EBITDA do not include an allocation of Vector Group Ltd.'s Current Reports on Form 8-K, filed on May 3, 2019, and February 28, 2020 and dated Assured 5, 2020 and dated Assured 5, 2020 and dated Assured 5, 2020 and 2020 an

Contact: Emily Claffey / Ben Spicehandler / Columbia Clancy of Sard Verbinnen & Co (212) 687-8080

newvalley.com